Syl-lighter LED II

Syl-Lighter LED II 220 RO 21W WW

3031816

Range Features

- Syl-Lighter LED II is available in 4 different round body sizes: 165mm, 195mm, 220mm & 240mm
- Syl-Lighter LED II 165 12W delivers a 1,134 lumen output (4,000K) perfect for 1x26W CFL replacement
- Syl-Lighter LED II 195 15W delivers a 1,480 lumen output (4,000K) perfect for 1x32W/2x18W CFL
- Syl-Lighter LED II 220 21W delivers a 1,989 lumen output (4,000K) perfect for 1x42W CFL replacement
- Syl-Lighter LED II 240 25W delivers a 2,289 lumen output (4,000K)- perfect for 2x26W CFL replacement
- High efficacy up to 99lm/W (Syl-Lighter LED II 195 4,000K)
- IP44 rating allows for installation in applicable wet zone areas
- Choice of 3,000K (warm white) or 4,000K (neutral white)
- Shallow recess depth of <65mm
- Can replace existing large CFL downlights using a 225mm ceiling cut out (Syl-Lighter LED II 240)
- Energy efficient electronic gear including analogue 1-10V and DALI dimmable options
- IK07 polycarbonate diffuser allows for a wider light distribution than a reflector downlight, allowing for increased spacings between luminaires
- 3 hour emergency pack available (to be ordered in addition to the luminaire)
- Ideal for applications such as corridors, public WCs and back of house areas
- Quick and easy to install
- Loop in-Loop out facility with red push fit terminal block for quick wiring
- White bezel (RAL 9003)
- Energy Class: A++, A+, A
- Long lifetime: 50,000 hours life at L70 (L80: 30,000 hours, L90: 15,000 hours)









PRODUCT OVERVIEW

Beam angle(°)	74
Certifications	CE
Colour temperature (K)	3000
Colour	White (RAL 9003)
CRI (Ra)	80
Dimmable	Non-dim / not dimmable (switched only)
EAN code	8711971318163
Luminous flux (lm)	1785
Housing	Aluminium
IK rating	IK07
IP rating	IP44
Light colour	Warm white
LOR (%)	100
Mount	Ceiling recessed
Ordering number	3031816
Efficacy (Rated) (lm/w)	85
Average life (Rated) (h)	50000
Technology	LED (5 step SDCM)





Syl-lighter LED II

Syl-Lighter LED II 220 RO 21W WW

3031816

Voltage (V)	220-240
Included lamp	Intergrated LED

DATA TABLE

Optical data	
Beam angle(°)	74
Colour temperature (K)	3000
CRI (Ra)	80
Distribution type	Direct - Symmetrical
Luminous flux (lm)	1785
Light colour	Warm white
LOR (%)	100

General data

Ochicial aata	
Certifications	CE
Control gear type	Electronic
Dimmable	Non-dim / not dimmable (switched only)
EAN code	8711971318163
Environment	Interior
General application	Hospitality,Office ,Logistics & Industry
Housing	Aluminium
Mount	Ceiling recessed
Ordering number	3031816



Syl-lighter LED II Syl-Lighter LED II 220 RO 21W WW 3031816

Syl-Lighter LED II is available in 4 different round body sizes:

165mm, 195mm, 220mm & 240mm

Syl-Lighter LED II 165 12W delivers a 1,134 lumen output (4,000K)

- perfect for 1x26W CFL replacement

Syl-Lighter LED II 195 15W delivers a 1,480 lumen output (4,000K)

- perfect for 1x32W/2x18W CFL replacement

Syl-Lighter LED II 220 21W delivers a 1,989 lumen output (4,000K)

- perfect for 1x42W CFL replacement

Syl-Lighter LED II 240 25W delivers a 2,289 lumen output

(4,000K)- perfect for 2x26W CFL replacement

High efficacy up to 99lm/W (Syl-Lighter LED II 195 4,000K) IP44 rating allows for installation in applicable wet zone areas Choice of 3,000K (warm white) or 4,000K (neutral white)

Shallow recess depth of <65mm

Can replace existing large CFL downlights using a 225mm ceiling

cut out (Syl-Lighter LED II 240)

Energy efficient electronic gear including analogue 1-10V and

DALI dimmable options

IK07 polycarbonate diffuser allows for a wider light distribution than a reflector downlight, allowing for increased spacings

between luminaires

3 hour emergency pack available (to be ordered in addition to the luminaire)

Ideal for applications such as corridors, public WCs and back of

house areas

Quick and easy to install

Loop in-Loop out facility with red push fit terminal block for quick

wiring

White bezel (RAL 9003)

Energy Class: A++, A+, A

Long lifetime: 50,000 hours life at L70 (L80: 30,000 hours, L90:

15,000 hours)

Product name Syl-Lighter LED II 220 RO 21W WW

50000 Average life (Rated) (h)

Technology LED (5 step SDCM)

> IP44 round LED downlight with outputs of up to 2,289lm and an efficacy of up to 99lm/W. Polycarbonate diffuser with a white bezel. Shallow recess depth (<65mm). Available in 12, 15, 21 &

25W in 165mm, 195mm, 220mm & 240mm body sizes and up to 225mm ceiling cut outs. Perfect for up to 2x26W CFL replacement.

Includes loop-in loop-out facility for quick installation.

Physical data

Tender text

Range features

Colour	White (RAL 9003)
Cutout diameter (mm)	205 x 205
Cutout shape	Round
Diffuser finish	Opal
Diffuser material	Polycarbonate
Height (mm)	60

Syl-lighter LED II

Syl-Lighter LED II 220 RO 21W WW

3031816

IK rating	IK07
IP rating	IP44
Lamp included	Yes
Length (mm)	220
Reflector finish	Diffuser
Weight (kg)	0.6
Width (mm)	220
Included lamp	Intergrated LED
Electrical data	
Drive current (mA)	450
Electrical protection	Class II

650

-10 to +40

220-240

85

PHOTOMETRY

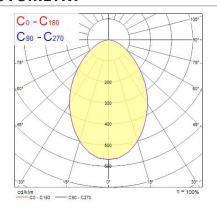
Glow wire test

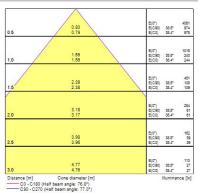
Ta rating

Voltage (V)

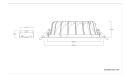
Efficacy (Rated) (lm/w)

Total power consumption (W)





TECHNICAL DRAWINGS





Syl-lighter LED II Syl-Lighter LED II 220 RO 21W WW 3031816

